Avian schistosomes impact on public health: a long-term disease observation

Mostafa Eissa

Cairo University, Faculty of Pharmacy, Cairo, Gypt

Copyright © 2019 by authors and Annals of Medical Research Publishing Inc.

Dear Editor,

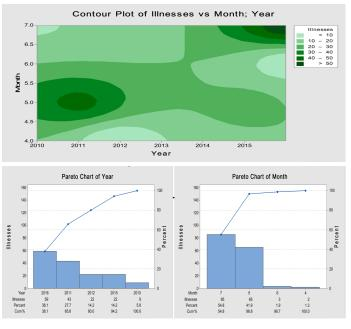
Avian Schistosomes is responsible for a dermatitis condition associated with cercaria (also known as swimmer's, clam-digger's or duck itch) which are associated with birds as a normal host any may be associated with mammals other than humans (1). Cercarial dermatitis is primarily caused by waterfowl Schistosome related to *Trichobilharzia spp.* (such as *T.* ocellata, *T. brevis*, *T. stagnicolae*, *T. physellae*, *T. regenti,* and others) to a greater extent and other types Avian Schistosomes to a lesser extent including Ornithobilharzia spp., Austrobilharzia spp. (A.), Bilharziella polonica, and Gigantobilharzia huronensis (1). Swimmer's itch or cercarial skin irritation is a brief term hypersensitivity reaction that occurs in people's skin infected with waterborne Schistosomes (2,3).

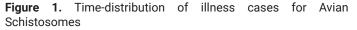
Federal agencies have provided a long-term record for different epidemiological diseases throughout the country including swimmer's itch disease. The Centers for Disease Control and Prevention (CDC) in the USA is a federal agency from which National Outbreak Reporting System (NORS) has been established as a web-based tool for monitoring of outbreaks (4).

The outbreak illness conditions could be isolated and processed from the dataset record using statistical software, primarily Minitab v17 program for Windows (Minitab, Inc minitab.com, USA). Pareto analysis of the settings involved showed that 80 % of sickness cases occurred in beaches and private residence places during monitoring of the recorded events. Water types responsible for the transfer of the etiological agent are mainly from lakes, reservoirs and/or impoundments which may account to about 94 % of the illness cases and the remaining recorded cases originated from the ponds.

Figure 1 shows the chronological distribution of illness cases of the clam-digger's itch outbreaks. Pareto

diagrams demonstrate the peaks of the sickness cases for the outbreaks in terms of the month and year with nearly 55% occurrence in July and 80% in 2011, 2012 and 2016. Rectangular level (contour) diagram illustrates the magnitude of illnesses in relation to the outbreaks time of incidences with maximum heights in July 2016 followed by May 2011.





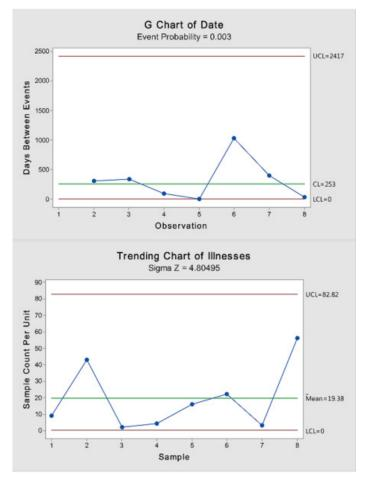
Shewhart charts are indispensable tools for monitoring and assessment of the observed events or characteristics. These charts have different measurable parameters viz. Control Limit (CL), Lower Control Limit (LCL) and Upper Control Limit (UCL). So, they were used to inspect the Avian Schistosomes outbreaks pattern. Control charts in Figure 2 visualize the pattern of the outbreaks despite the very limited probability of occurrences 0.003. Rare event control

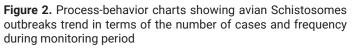
Received: 21.05.2019 **Accepted:** 18.06.2019 **Available online:** 19.07.2019 **Corresponding Author:** Mostafa Eissa, Cairo University, Faculty of Pharmacy, Cairo, Gypt E-mail: mostafaessameissa@yahoo.com

Ann Med Res 2019;26(8):1723-4

chart demonstrates infrequent rate for the occurrence of swimmer's itch outbreak disease with the average and maximum interval between two successive events was estimated to be 253 and 2417 days, respectively. On the other hand, Laney-modified attribute chart shows the trend of the number of illnesses per outbreak. The mean and the upper threshold are 19 and 83 affected individuals per the outbreak, respectively.

Duck itch outbreak illnesses were primarily spotted in New York, Idaho, California, Illinois and Ohio at 74.2%, 14.2%, 7.1%, 2.6% and 1.9%, respectively as could be seen in Figure 3.





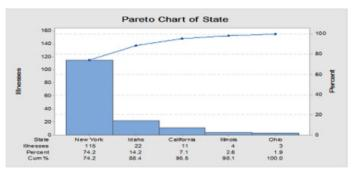


Figure 3. States that showed avian Schistosomes outbreak cases arranged in descending order based on the number of illness cases reported

Avian Schistosomes outbreaks exerts very limited effects on the public health with very low risk, if the illnesses from this disease were compared with other types of the outbreaks recorded by NORS during the same period with the exception of the shellfish poisoning (almost the same risk value 54 for Avian Schistosomes vs. 53 shellfish poisoning) using the same guantitative hazard analysis techniques which have been devised earlier in other works on the same line (5-7). Humans may be infected with zoological or craniates Schistosomes however this leads to no or very little morbidity (8). Despite this fact, other researchers have considered it as an emerging disease which is present worldwide and has been observed in many regions which have not any previous history or rare events of dermatitis (9). Thus, dissemination and abundance of this disease should be watched thoroughly and appropriate trending must be executed to assess the current and the future impact of the avian cercarial outbreaks globally. The dynamic patterns and distributions of duck itch outbreaks around the world are greatly influenced by the regular and seasonal migratory behavior of the birds (10). By the time, these migrations on turn might be distorted or modified by other factors such as global warming, pollutions and the earth's magnetic field.

Financial Disclosure: There are no financial supports

Mostafa Eissa ORCID: 0000-0003-3562-5935

REFERENCES

- CDC-Cercarial Dermatitis-Biology Cdc.gov. https://www. cdc.gov/parasites/swimmersitch/biology.html access date 20.05.2019
- Macháček T, Turjanicová L, Bulantová J, et al. Cercarial dermatitis: a systematic follow-up study of human cases with implications for diagnostics. Parasitol Res 2018;117:3881-95.
- Avian Schistosome Biodiversity. www.schistosomes.net access date 07.03.2016
- National Outbreak Reporting System (NORS): Dashboard | CDC Cdc.gov. https://www.cdc.gov/nors/data/dashboard/ index.html access date 18.05.2019
- Mostafa Essam AE. The use failure mode and effects Analysis as Quantitative Risk Analysis Tool. Opinion J App Sci Redelve: RD-APS. 2019;10009.
- 6. Eissa ME. The attribute control charts for outbreak trends o f selected states in the USA: a brief report of the insight into the pattern. Int Med 2019;1:11-4.
- Eissa MEAM. Statistical process control research of toxicological outbreaks in USA: an opinion from longterm web-based trending for selected cases. MOJ Toxicol 2019;5:73-76.
- Hsieh MH. Schistosoma species (Schistosomiasis)-Infectious Disease and Antimicrobial Agents. Antimicrobe. org. 2019. http://www.antimicrobe.org/b15.asp access date 20.05.2019
- Horák P, Mikeš L, Lichtenbergová L, et al. Avian schistosomes and qutbreaks of cercarial dermatitis. Clin Microbiol Rev 2015;28:165-90.
- Gohardehi S, Fakhar M, Madjidaei M. Avian Schistosomes and Human Cercarial Dermatitis in a Wildlife Refuge in Mazandaran Province, Northern Iran. Zoonoses Public Health 2012;60:442-7.